



The world's finest cast iron stoves

The world's finest cast iron stoves

Authorised Stockist

All sizes are approximate. Check all dimensions accurately before cutting fireplace materials. In line with our policy of continuous improvement we reserve the right to alter specifications without notice. Correct at time of going to press. This brochure is not intended in anyway to replace the Installation or Users Instructions provided, or the need to view the appliance. Statutory rights are not affected. Every endeavour has been made to ensure that the appliances and colour finishes illustrated in this brochure have been reproduced as faithfully as the photographic and printing process will allow, but the appearance of individual appliances and fuel-beds will vary according to the installation characteristics. Some difference in flame height and colour maybe evident in normal operation. This brochure is copyright 2010 and must not be reproduced in whole or in any part without prior written consent.

The world's finest cast iron store

WELCOME TO VERMONT



At Vermont Castings we know how important it is to create a stylish and relaxing living environment. That's why we've developed this collection of wood, multifuel and gas stoves to complement all tastes and lifestyles.

believe our success stems from a combination of innovative design, investment in technology and the highest quality manufacturing standards. As a result I have total confidence and belief in the quality and durability of the product range, and to ensure you receive the very best advice and after sales service, our experienced Vermont Castings retailers are fully trained to assist you with your purchase. This brochure has been designed to make choosing your new Vermont Castings stove as simple as possible. I hope you will find it both informative and inspiring,

THE HEART OF YOUR HOME

Vermont Castings carries the strongest heritage of quality and innovation and is the only North American manufacturer with both the foundry and enamelling process under one roof, assuring that manufacturing is carefully coordinated for utmost quality. The foundry is equipped with the industry's most sophisticated equipment controlling all aspects of the casting process.

Our cast iron stoves are manufactured to endure the coldest winters, maintain their elegant looks and offer outstanding performance for many years. All Vermont Castings stoves are made from cast iron, which diffuses heat better, withstands higher temperatures and generally offers a longer life expectancy to the stove. This material also enables the stove to contain the intricate patterning, which is hand carved by fine artisans, giving the stoves their beautiful finish.

Vermont Castings also offers some of the cleanest burning stoves to help protect the environment. Some of our catalytic wood burning stoves have even been approved for use in smoke free zones*. To learn more about the Catalytic Combustion System please see page 3.


*Only when operated in accordance with the operation instructions.

CONTENTS

Guide to stove features	4
Stove Accessories	15



Aspen II	5
Intrepid III	6
Intrepid II	7
Г	0



Aspen9
Intrepid II10
EncoreII
Defiant



)	Intrepid	II	13
)	Intrepid	III	14

Multifuel pages 5-8

Specific to the UK, the multifuel range of stoves is designed to provide efficient operation on both wood and coal/smokeless fuels. Allowing greater versatility in the choice of fuels, these stoves are suitable for customers with restricted burning stoves in the UK range use either a or no supplies of wood. Whilst not as efficient as a catalytic wood stove, the multifuel products burn off the smoke produced when burning offer lower maintenance and simplicity of operation. When used with coal-based fuels, high outputs with longer burn times are achievable.

Wood pages 9-12

Developed for the intense cold of North American winters, the Vermont wood burning stoves are amongst the cleanest burning and most efficient stoves in the world. All the wood catalytic combustor or clean burn technology to wood, resulting in lower emissions and extra heat and efficiency.

The Intrepid and Encore wood burning models have both been tested in the UK for exemption from the clean air act and can therefore be used in smoke controlled areas.

Gas pages 13-14

Vermont gas stoves are all conventional flue products. They offer class leading coal effect flame pictures and ease of installation and use. All Vermont gas stoves are fitted with state of the art safety features including a blocked flue sensor.



Accessorising your stove

AND INGLENOOK CLEARANCE INFORMATION

Please see page 15 for quality accessories designed to complement your Vermont Castings stove providing the perfect finishing touches. The required clearance figures for your stove within an inglenook can be seen on page 4.

Stove Features Guide



Clean Burn Technology

A process of secondary combustion which ignites the unburned particles increasing heat output and efficiency.



Air Wash System

A stream of air is directed upwards behind the glass which prevents flames and combusted particles having contact with the glass. This ensures the glass remains clear from any marks.



Infrared Reflective (I.R.) Coated Ceramic Glass

This provides a similar benefit to the Air Wash System in that it protects the inside of the glass from the discolouration and erosion that may be caused by the burning process.



Thermostatic Control

All our wood burning and multifuel stoves feature thermostatic control. The thermostat automatically adjusts primary combustion air, so that the stove delivers a more consistent and comfortable level of heat.



Smokeless Top Loading

Our catalytic wood burning and multifuel stoves can be loaded through the top of the griddle. This is the cleanest and safest way to load a stove, reducing the strain of bending and the mess caused by falling ashes and sparks, which may arise when loading fuel through the front door.



Easy Ash Handling

The unique built-in grate and swingout ash pan on certain models eliminates all the mess involved with removing ashes from your stove. The ash pan comes with a handled lid for easy removal and disposal. All our wood burning and multifuel stoves include a mechanism for safe and easy ash removal.

300mm

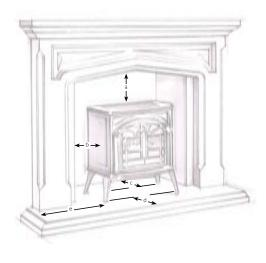
150mm



Catalytic Combustion System

Primary air enters the stove through an access hole in the back and is preheated as it is drawn through the interior walls of the stove. To achieve greater efficiency, thermostatically controlled secondary air mixes with the smoke (which is unburned wood gases). This begins the secondary combustion process. Smoke passes through a catalytic combustor, which lowers the smoke's burning temperature from 1,200°F to 600°F, and causes it to ignite. This secondary combustion turns that smoke into usable heat.

Inglenook Clearance Information



This illustration shows the required clearance figures for your stove within an inglenook

Non combustible surround and inglenook

a	Top of stove to bottom of mantle	300mr
b	Side of stove to side of inglenook	100mr

c Rear clearance from stove to back of inglenook d Front of stove to front of hearth

e Side of stove to edge of hearth

Combustible surround and inglenook a Top of stove to bottom of mantle 750mm Side of stove to side of inglenook 600mm Rear clearance from stove to back of inglenook 750mm

Aspen II Multifuel



Featuring a clean, contemporary design and outstanding burn times on shut down operation, the Aspen II offers the warmth and delight of a solid fuel burning stove in even the smallest of spaces.

APPEARANCE, PERFORMANCE & INSTALLATION FEATURES

Nominal Heat Output	up to 5.8kW
Efficiency	up to 73% (net efficiency)
Burn Time	up to 3 hours
Log length	up to 16 (406mm)
Flue Outlet	Reversible top or rear exit 6" flue collar

- Stove top cooking
- Smokeless top loading and front loading
- I.R. Coated Ceramic Glass
- Automatic thermostatic operation
- Generous sized ashpan capable of 24 hour operation
- Grate Riddling System for ease of cleaning
- · Low height, ideal for fireplace installation
- Leg levellers for easy adjustment on uneven floors

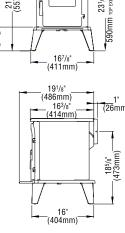
FEATURES






COLOUR AVAILABLE





Intrepid III Multifuel

Intrepid II Multifuel



The clean modern styling of the Intrepid III make it the perfect choice for any modern living space. The intrepid III features cast iron drop in grates for instant conversion to wood burning and outstanding burn times on shut down operation.

APPEARANCE, PERFORMANCE & INSTALLATION FEATURES

Nominal Heat Output	up to 10.7kW
Efficiency	up to 72% (net efficiency)
Burn Time	up to 6 hours
Log length	up to 16 (406mm)
Flue Outlet	Reversible top or rear

FEATURES









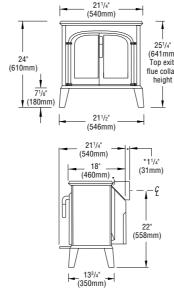


- Stove top cooking
- Smokeless top loading and front loading
- I.R. Coated Ceramic Glass
- Automatic thermostatic operation
- Large capacity, handy ashpan
- Compact dimensions allowing greater installation options
- Leg levellers for easy adjustment on uneven floors

COLOUR AVAILABLE







The Intrepid II Multifuel has all the standard features of an Intrepid II and is ideal for those with a restricted wood supply. This beautiful little multifuel stove may be small in size but it's certainly not short on style.

APPEARANCE, PERFORMANCE & INSTALLATION FEATURES

Nominal Heat Output	up to 7.5kW
Efficiency	up to 76% (net efficiency)
Burn Time	up to 6 hours
Log length	up to 16 (406mm)
Flue Outlet	Reversible top or rear exit 6" flue collar

- Hand crafted 19th Century Vermont Architectural styling
- Suitable for doors open operation
- Stove top cooking
- Smokeless top loading and front loading
- AirWashTM system for clear viewing
- Automatic thermostatic operation
- Large capacity, handy ashpan
- Compact dimensions allowing greater installation options
- Leg levellers for easy adjustment on uneven floors

FEATURES COLOUR AVAILABLE



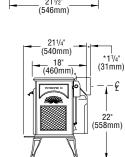














The clean and convenient top loading of the Encore Multifuel combined with the innovative swing out ashpan, polished cooking griddle and efficient operation on both wood and smokeless fuels make it a truly exceptional stove.

APPEARANCE, PERFORMANCE & INSTALLATION FEATURES

Nominal Heat Output	up to 12.3kW
Efficiency	up to 72% (net efficiency)
Burn Time	up to 8 hours
Log length	up to 18 (457mm)
Flue Outlet	Reversible top or rear exit flue collar. Oval to round flue adaptor required (8"-8" or 8" to 6" available)

- Hand crafted 19th Century Vermont Architectural styling
- Large viewing area with removable doors for open viewing
- Suitable for doors open operation when installed with an 8 flue
- Stove top cooking
- Smokeless top loading and front loading
- AirWashTM system for clear viewing
- Automatic thermostatic operation
- Large capacity swing out ashpan with lid for clean and easy disposal
- Includes bottom heat shield and flue collar shield
- Leg levellers for easy adjustment on uneven floors

COLOUR AVAILABLE

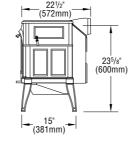


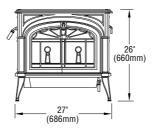












The smallest wood stove from Vermont Castings, the Aspen offers all the benefits of a larger stove but in a smaller, more compact package. The low height makes it perfect for fireplace installations and the I.R Coated Ceramic Glass provides warm radiant heat while offering a clear view of the dancing wood fire flames.

APPEARANCE, PERFORMANCE & INSTALLATION FEATURES

Nominal Heat Output	up to 5.5kW
Efficiency	up to 77% (net efficiency)
Burn Time	up to 5 hours
Log length	up to 161/4 (416mm)
Flue Outlet	Reversible top or rear exit 6" flue collar

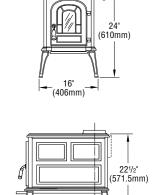
FEATURES


- Hand crafted 19th Century Vermont Architectural styling
- Suitable for doors closed operation only
- Top plate cooking surface
- Front loading only
- Non-catalytic Clean Burn Technology
- I.R. coated ceramic glass
- Automatic thermostatic operation
- Generous sized ashpan capable of 24 hour operation
- Low height, ideal for fireplace installation

COLOUR AVAILABLE









With its compact size the Intrepid II will fit almost anywhere! This catalytic wood stove offers high efficiency as well as clean burn technology making it great for the environment too. It's also approved for use in smokeless zones*.

• Stove top cooking

• Suitable for doors open operation

• Automatic thermostatic operation

• Catalytic combustion system • AirWashTM system for clear viewing

• Smokeless top loading and front loading

APPEARANCE, PERFORMANCE & INSTALLATION FEATURES

Nominal Heat Output	up to 6.2kW
Efficiency	up to 73% (net efficiency)
Burn Time	up to 6 hours
Log length	up to 16 (410mm)
Flue Outlet	Reversible top or rear exit 6" flue collar

- *When operated in accordance with the instruction manual. Compact dimensions allowing greater installation options
- Large, handy ashpan for clean and easy disposal

FEATURES













COLOUR AVAILABLE

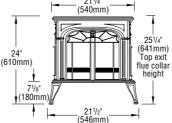


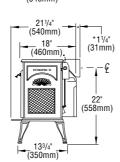
• Leg levellers for easy adjustment on uneven floors

• Hand crafted 19th Century Vermont Architectural styling









The Encore Wood offers the traditional styling and classic warmth you'd expect from Vermont Castings with all the standard features that make Vermont Castings a step above the competition. It's also approved for use in smokeless zones*.

• Smokeless top loading and front loading

• Includes bottom heat shield and flue collar shield • Leg levellers for easy adjustment on uneven floors

• Catalytic combustion system • AirWashTM system for clear viewing

• Automatic thermostatic operation

• Hand crafted 19th Century Vermont Architectural styling

• Large viewing area with removable doors for open viewing.

• Suitable for doors open operation when installed with an 8 flue

• Large capacity swing out ashpan with lid for clean and easy disposal

APPEARANCE, PERFORMANCE & INSTALLATION FEATURES

Nominal Heat Output	up to 13.5kW
Efficiency	up to 75% (net efficiency)
Burn Time	up to 10 hours
Log length	up to 22 (560mm)
Flue Outlet	Reversible top or rear exit flue collar. Oval to round flue adaptor required (8"-8" or 8" to 6" available)

FEATURES



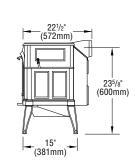


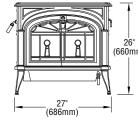













• Stove top cooking

Defiant Wood

Intrepid II Gas



The largest Vermont Castings wood stove available, the Defiant also offers the largest unobstructed viewing area enabling you to enjoy the full beauty of the dancing wood fire flames.

APPEARANCE, PERFORMANCE & INSTALLATION FEATURES

Nominal Heat Output	up to 16kW			
Efficiency	up to 77% (net efficiency)			
Burn Time	up to 12 hours			
Log length	up to 24 (610mm)			
Flue Outlet	Reversible top or rear exit flue collar, Oval to round flue adaptor required (8"-8" or 8" to 6" available)			

- Hand crafted 19th Century Vermont Architectural styling
- Stove top cooking
- Smokeless top loading and front loading
- Suitable for doors open operation when installed with an 8 flue
- Catalytic combustion system
- AirWashTM system for clear viewing
- Automatic thermostatic operation
- Large capacity swing out ashpan with lid for clean and easy disposal
- Reduced clearance requirements
- Includes bottom heat shield and flue collar shield
- Leg levellers for easy adjustment on uneven floors

COLOUR AVAILABLE

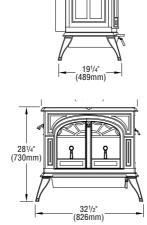












Featuring hand crafted 19th Century Vermont Architectural styling the Intrepid II Gas creates the traditional, homely appearance of a real solid fuel stove with the convenience of instant heat which only gas can provide.

APPEARANCE, PERFORMANCE & INSTALLATION FEATURES

Safety	Flame Supervision Devise & Oxygen Depletion Centre
Heat Output	up to 3.5kW
Gas Type	Natural Gas or LPG models available
Flue Type	Class I or Class 2 (Requires 6 diameter connector)
Control Type	Manual Control

FEATURES

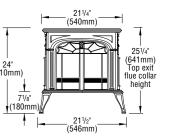
• Can only be operated with doors closed

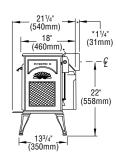
- I.R. coated ceramic glass
- Compact dimensions allowing greater installation options
- Can be top or rear vented
- Leg levellers for easy adjustment on uneven floors
- Stainless steel gas burner with Lifetime Guarantee*
- CE Approved

COLOUR AVAILABLE









Intrepid III Gas





APPEARANCE, PERFORMANCE & INSTALLATION FEATURES

Safety	Flame Supervision Devise & Oxygen Depletion Centre
Heat Output	up to 3.5kW
Gas Type	Natural Gas or LPG models available
Flue Type	Class I or Class 2 (Requires 6 diameter connector)
Control Type	Manual Control

*Subject to conditions of guarantee.

FEATURES





CE Approved

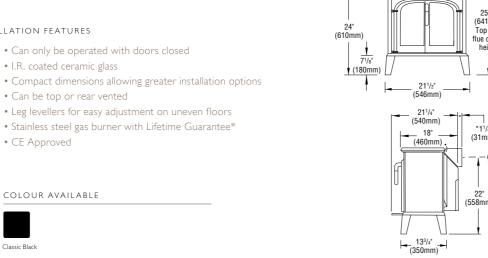
Classic Black

• I.R. coated ceramic glass

• Can be top or rear vented

• Can only be operated with doors closed

• Leg levellers for easy adjustment on uneven floors • Stainless steel gas burner with Lifetime Guarantee*





Accessories



Thermometer

This magnetic stove thermometer allows for setting air intakes for appropriate combustion levels, and tells you when to reload or shut the damper.



Gloves

The men and women in the foundry swear by these gloves. Now they're available to you. Made of tough leather, they are perfect for loading your stove or moving logs.

Childguard Fence

The Vermont Casting's portable child guard measures 26" \times 30" \times 26" (3 fold) \times 30" high, large enough to surround even the largest stove and is easily folded away and stored in its original box.



Stove Top Steamer

The stove top steamer returns humidity to the air. Attractively presented with shell motif and latticework design, it is available in a variety of colours. Not intended for food preparation.



The perfect handy surface for stove-top cooking or simply an interesting little gift, this handsome cast iron trivet has a shaped handle and depicts a traditional foundry scene.



Log Carrier

This sturdy bag takes the strain out of carrying heavy log loads.



Woodbox

The woodbox is a piece of complementary, finely crafted cast iron furniture. It features a distinctive shell motif and latticework design and measures 28" wide x 16"deep x



Warming Shelves

These cast iron shelves are an elegant addition, even for those who choose not to cook on their stove. Choose from either Classic Black or matching porcelain enamel colours.

Further Options

There are also other products such as gasket kits, paints and enamel touch ups to keep your stove in perfect condition. For further information on these products and stove pipes, please contact your authorised Vermont Castings stockist. See table below to find out which accessories are available for your chosen stove.

Further Optional Stove Accessories

	Aspen II Multifuel	Intrepid III Multifuel	Intrepid II Multifuel	Encore Multifuel	Aspen Multifuel	Intrepid II Wood	Encore Wood	Defiant Wood	Intrepid II Gas	Intrepid III Gas
Clearance reducing rear heat shield	√	_	1	√	1	1	1	1	_	-
Handy warming shelf with mitten rack	_	_	1	√	_	1	1	1	_	-
Sparkscreen for open fire viewing	_	_	1	√	_	1	1	1	_	-
Outside air kit	_	_	1	√	_	1	1	1	_	_
Matching enamel stove pipe	_	_	1	-	_	✓	✓	_	1	_
Height reducing short legs	-	-	1	-	_	1	_	-	_	-

16